RANK ONE SPORT

How to Complete Online Forms without a Parent Account

Employee School Login

PARENTS CLICK HERE

e forms, schedules, and

- Step 1. Visit www.rankonesport.com
- Step 2. Select "PARENTS CLICK HERE!"

• Step 3. Select "GO TO FORMS"

RANK ONE



- Step 4. Select your state
- Step 5. Select your student's school district

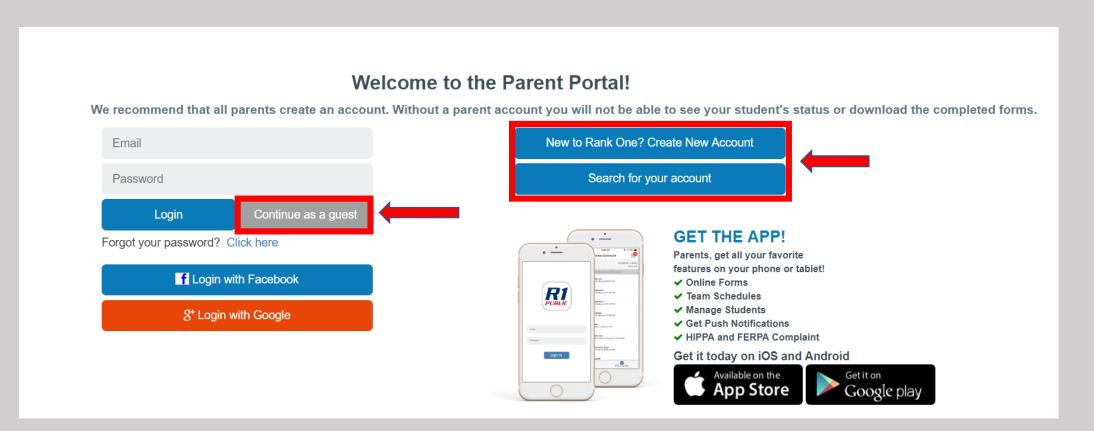
Read through your district's instructions page and select "**Proceed to Online Forms**" or "Click Here" at the top of the page.

TE CONTRACTOR	Rank One Sport ISD
НОМЕ	
We would like to thank you for taking pa forms as well as saving valuable resour	Welcome to the Parent Portal! Oncetter in a finite forms In Click Here to proceed to online forms In our new process of accepting athletic participation paper work online. This new automated process will allow us to be more efficient in handling the ces.
 Click on the form name and To sign the document click ir click on the refresh icon next 	old your curser over the "Electronic Participation Forms" tab. You will get a drop down list of the forms. fill out the information requested. (you must have your students ID number available as it is required on each form) nside the signature box and hold your mouse down, this will allow you to create an "Electronic Signature". If you make a mistake and need to start over t to the signature box. of the information on each page you will have the opportunity to print the document.
	Proceed To Online Forms

You will be prompted to the next page where you can either login with an existing parent account, Create a New Parent Account, or **Continue as a Guest**.

We recommend that all parents create an account. Without a parent account you will not be able to see your student's compliance status, download the completed forms, or view notifications sent to you by your student's school.

*Note: Some school districts may require you to create an account. If you do not see the "Continue as a Guest" option, you must create a parent account. Please see "How to Create a Parent Account Tutorial" for help in creating an account.



After Continuing as a Guest you may see the option to select the appropriate grade level for your child.

Note: If you do not see this page you will be directed straight to the forms list.

If this is applicable to your school district, you will select your student's grade, and the forms will populate.

	PARENT LOGIN
	Rank One Sport ISD Forms
Please select the appropriate grade level for your child below:	
	Grades 9-12 Grades 6-8 Grades k-5

You will see 2 Sections: Paper Documents and Electronic Documents

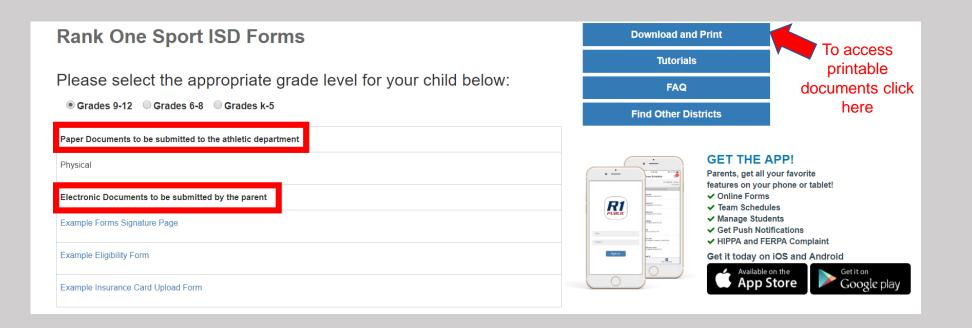
Paper Documents: To print a blank Physical form or other printable documents, click on the "Download and Print" tab on the right side.

In most cases printable forms such as the Physical should be turned into the school manually. However, some schools may allow you to upload these documents to an electronic form titled "*Physical Upload Form*". If your student's school allows this option, it will appear under the Electronic Forms section.

Electronic Forms: To complete the electronic forms, click on the link to open the form. The form status will show as "Incomplete" until after the school has approved your student's forms

Note*: Some schools may require multiple forms to be completed.

If you have any questions related to the forms, please contact your student's school.



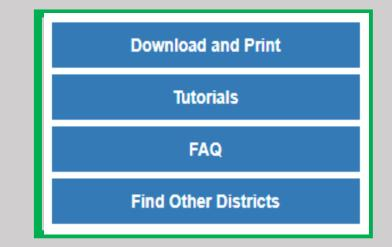
Additional Features inside the forms page:

Download and Print – Access documents that you can print

Tutorials – Access Tutorials to help you complete electronic forms and manage your account

FAQ – View Frequently Asked Questions and Answers

Find other Districts – Search for other schools



For additional help with completing the forms please email support@rankonesport.com